

RIWA

FLOOR PLANS

BUILDING 1



BUILDING O1 APARTMENT TYPE 1A GROUND FLOOR







GROUND FLOOR



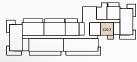
UNIT NO	D SUITE AREA		BALC	ONY	TOTAL AREA	
G01	62.24 SQM	669.95 SQFT	16.74 SQM	180.19 SQFT	(MIN) 78.98 SQM	(MIN) 850.13 SQFT
G09	63.17 SQM	679.96 SQFT	18.32 SQM	197.19 SQFT	(MAX) 81.49 SQM	(MAX) 877.15 SQFT



BUILDING O1 APARTMENT TYPE 1B GROUND FLOOR







GROUND FLOOR



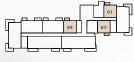
UNIT NO SUITE AREA		BALC	ONY	TOTAL AREA		
G03	63.74 SQM	686.09 SQFT	8.92 SQM	96.01 SQFT	(MIN) 72.66 SQM	(MIN) 782.10 SQFT



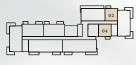
BUILDING O1 APARTMENT TYPE 1C LEVEL 1, 2-9, 10



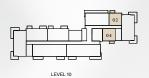








LEVEL 2-9



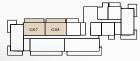


UNIT NO	SUITE AREA		BALC	CONY	TOTAL AREA	
101, 202, 302, 402, 502, 602, 702, 802, 902	62.24 SQM	669.95 SQFT	5.24 SQM	56.40 SQFT	(MIN) 67.48 SQM	(MIN) 726.35 SQFT
103, 109, 204, 304, 404, 504, 604, 704, 804, 904, 1002	63.74 SQM	686.09 SQFT	5.24 SQM	56.40 SQFT	(MAX) 68.98 SQM	(MAX) 742.49 SQFT



BUILDING O1 APARTMENT TYPE 2C GROUND FLOOR





GROUND FLOOR





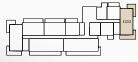
UNIT NO	SUITE AREA		BALC	ONY	TOTAL AREA	
G08	104.10 SQM	1120.52 SQFT	30.16 SQM	324.64 SQFT	(MIN) 134.26 SQM	(MIN) 1445.16 SQFT
G07	104.24 SQM	1122.03 SQFT	30.16 SQM	324.64 SQFT	(MAX) 134.40 SQM	(MAX) 1446.67 SQFT



BUILDING O1 APARTMENT TYPE 2D GROUND FLOOR







GROUND FLOOR



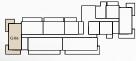
UNIT NO SUITE AREA		BALC	ONY	TOTAL AREA		
G02	130.26 SQM	1402.11 SQFT	54.45 SQM	586.09 SQFT	(MIN) 184.71 SQM	(MIN) 1988.20 SQFT



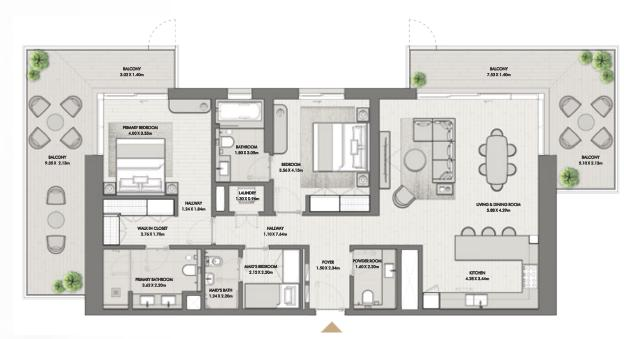
BUILDING O1 APARTMENT TYPE 2D GROUND FLOOR







GROUND FLOOR



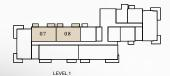
UNIT NO SUITE AREA		BALC	CONY	TOTAL AREA		
G06	130.25 SQM	1402 SQFT	52.97 SQM	570.16 SQFT	(MIN) 183.22 SQM	(MIN) 1972.16 SQFT

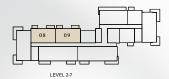


BUILDING O1 APARTMENT TYPE 2H LEVEL 1, 2-7











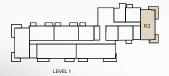
UNITNO	SUITE AREA		BALCONY		TOTAL AREA	
108, 209, 309, 409, 509, 609, 709	104.08 SQM	1120.31 SQFT	12.47 SQM	134.23 SQFT	(MIN) 116.55 SQM	(MIN) 1254.53 SQFT
107, 208, 308, 408, 508, 608, 708	104.24 SQM	112.03 SQFT	12.47 SQM	134.23 SQFT	(MAX) 116.71 SQM	(MAX) 1256.25 SQFT

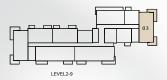


BUILDING O1 APARTMENT TYPE 2J LEVEL 1, 2-9











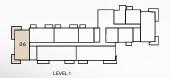
UNIT NO	SUITE AREA		BALC	CONY	TOTAL AREA	
102, 203, 303, 403, 503, 603, 703, 803, 903	130.26 SQM	1402.11 SQFT	31.08 SQM	334.54 SQFT	(MIN) 161.34 SQM	(MIN) 1736.65 SQFT

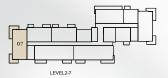


BUILDING O1 APARTMENT TYPE 2J LEVEL 1, 2-7











UNIT NO	SUITE AREA		BALCONY		TOTAL AREA	
106, 207, 307, 407, 507, 607, 707	130.26 SQM	1402.11 SQFT	33.81 SQM	363.93 SQFT	(MIN) 164.07 SQM	(MIN) 1766.03 SQFT



N

BUILDING O1 APARTMENT TYPE 2M LEVEL 2

ŧ

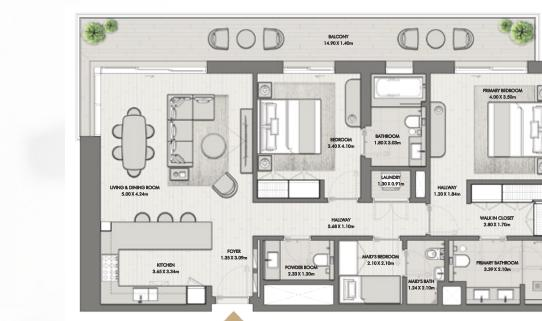
DROP OF

NEIGHBORING PARK

LEVEL 2

BURJ AL ARAB





UNIT NO	IIT NO SUITE AREA		BALC	CONY	TOTAL AREA	
201	115.27 SQM	1240.75 SQFT	27.44 SQM	295.36 SQFT	(MIN) 142.71 SQM	(MIN) 1536.12 SQFT



N

BUILDING O1 APARTMENT TYPE 2N LEVEL 3, 5, 7, 9

ŧ

BURJ AL ARAB

DROP OF

NEIGHBORING PARK

LEVEL 3, 5, 7, 9









N

BUILDING O1 APARTMENT TYPE 2P LEVEL 4, 6, 8

ħ

DROP OF

NEIGHBORING A

LEVEL 4, 6, 8

BURJ AL ARAB







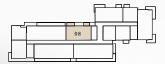
UNIT NO	UNIT NO SUITE AREA		BALC	CONY	TOTAL AREA	
401, 601, 801	115.27 SQM	1240.75 SQFT	18.10 SQM	194.83 SQFT	(MIN) 133.37 SQM	(MIN) 1435.58 SQFT



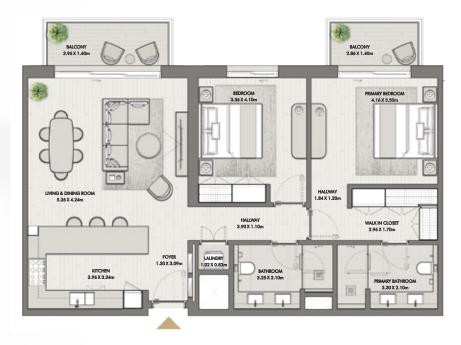
BUILDING O1 APARTMENT TYPE 2S LEVEL 8







LEVEL 8



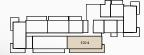
UNIT NO	SUITE AREA		BALC	ONY	TOTAL AREA	
808	106.86 SQM	1150.23 SQFT	12.47 SQM	134.23 SQFT	(MIN) 119.33 SQM	(MIN) 1284.46 SQFT



BUILDING O1 APARTMENT TYPE 3A GROUND FLOOR







GROUND FLOOR



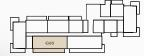
	UNIT NO SUITE AREA G04 166.08 SQM 1787.67 SQFT		BALC	CONY	TOTAL AREA		
			57.10 SQM	614.62 SQFT	(MIN) 223.18 SQM	(MIN) 2402.29 SQFT	



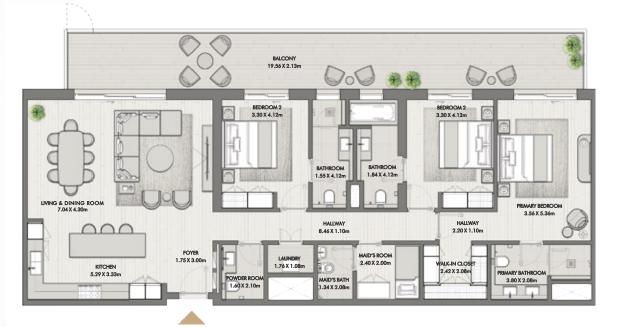
BUILDING O1 APARTMENT TYPE 3B GROUND FLOOR







GROUND FLOOR



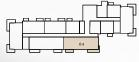
UNIT NO	SUITE AREA		BALC	CONY	TOTAL AREA		
G05 167.63 SQM 1804.35 SQFT		48.58 SQM	522.91 SQFT	(MIN) 216.21 SQM	(MIN) 2327.26 SQFT		



BUILDING O1 APARTMENT TYPE 3D LEVEL 1, 2, 4, 6



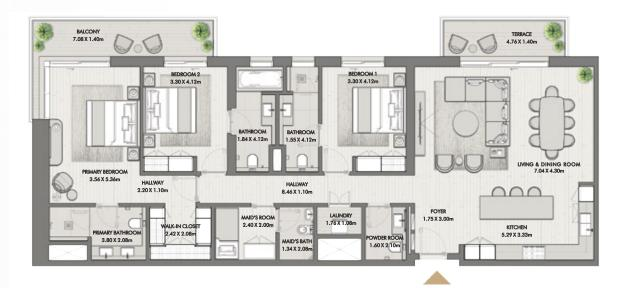




LEVEL 1



LEVEL 2, 4, 6



UNIT NO	SUITE AREA		BALC	CONY	TOTAL AREA	
104, 205, 405, 605	166.08 SQM 1787.67 SQFT		22.47 SQM	241.86 SQFT	(MIN) 188.55 SQM	(MIN) 2029.53 SQFT

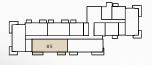
Disclaimer: Plans, details, and unit orientation included are indicative only and are subject to change by the developer/seller at its sole discretion without notice and/or liability. All images, including features, finishes, furnishings, view, and scale are illustrative only. Final areas, orientation, dimensions, layout, and materials may differ from those stated.



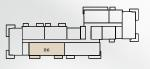
BUILDING O1 APARTMENT TYPE 3E LEVEL 1, 2-7



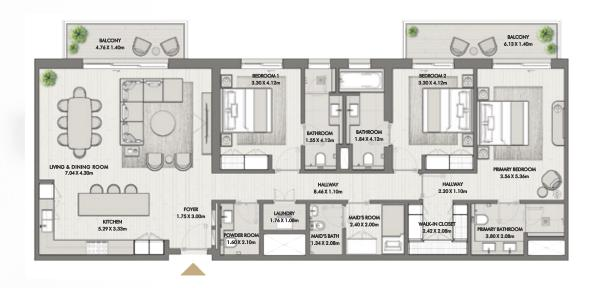




LEVEL 1



LEVEL 2-7



UNIT NO	SUITE AREA		BALC	ONY	TOTAL AREA	
105, 206, 306, 406, 506, 606, 706	167.63 SQM	1804.35 SQFT	19.53 SQM	210.22 SQFT	(MIN) 187.16 SQM	(MIN) 2014.57 SQFT

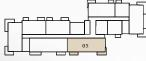
Disclaimer: Plans, details, and unit orientation included are indicative only and are subject to change by the developer/seller at its sole discretion without notice and/or liability. All images, including features, finishes, furnishings, view, and scale are illustrative only. Final areas, orientation, dimensions, layout, and materials may differ from those stated.



BUILDING O1 APARTMENT TYPE 3G LEVEL 3,5,7







TERRACE 4.76 X 1.40m BALCONY 7.08 X 1.40m BEDROOM 2 BEDROOM 1 3.30 X 4.12m 3.30 X 4.12m BATHROOM BATHROOM 1.55 X 4.12m 1.84 X 4.12m LIVING & DINING ROOM 7.04 X 4.30m PRIMARY BEDROOM 3.56 X 5.36m HALLWAY HALLWAY 8.46 X 1.10m 2.20 X 1.10m 200 LAUNDRY 1.76 X 1.08m MAID'S ROOM 2.40 X 2.00m FOYER KITCHEN 1.75 X 3.00m MARY BATHROOM WALK-IN CLOSET 5.29 X 3.33m 2.42 X 2.08m POWDER ROOM 1.60 X 2.10m 3.80 X 2.08m MAID'S BATH 1.34 X 2.08m +----+

LEVEL 3, 5, 7

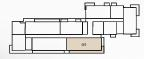
UNIT NO	SUITE AREA		BALC	ONY	TOTAL AREA	
305, 505, 705	166.08 SQM	1787.67 SQFT	18.83 SQM	202.68 SQFT	(MIN) 184.91 SQM	(MIN) 1990.35 SQFT



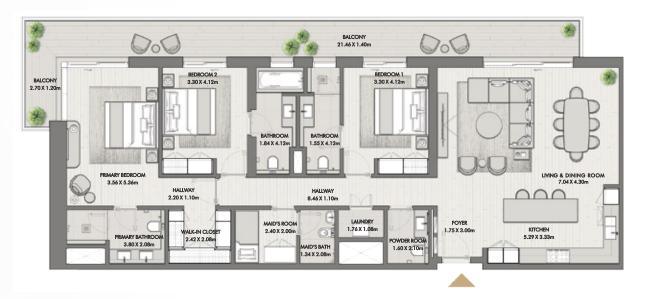
BUILDING O1 APARTMENT TYPE 3H LEVEL 8







LEVEL 8



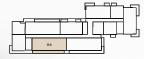
[UNIT NO	SUITE AREA		BALC	CONY	TOTAL AREA	
	805	166.08 SQM 1787.67 SQFT		41.32 SQM	444.76 SQFT	(MIN) 207.40 SQM	(MIN) 2232.43 SQFT



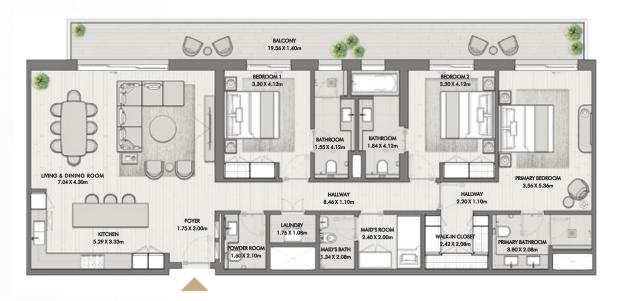
BUILDING O1 APARTMENT TYPE 3J LEVEL 8







LEVEL 8



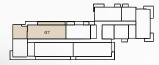
UNIT NO	SUITE AREA		BALC	CONY	TOTAL AREA	
806	167.63 SQM	1804.35 SQFT	34.18 SQM	367.91 SQFT	(MIN) 201.81 SQM	(MIN) 2172.26 SQFT



BUILDING O1 APARTMENT TYPE 3K LEVEL 8







LEVEL 8



UNIT NO	SUITE AREA 165.05 SQM 1776.58 SQFT		BALC	CONY	TOTAL AREA	
807			89.78 SQM	966.38 SQFT	(MIN) 254.83 SQM	(MIN) 2742.96 SQFT



FOUR BEDROOM

BUILDING O1 APARTMENT TYPE 4A LEVEL 10

ŧ

DROP OF

NEIGHBORING A

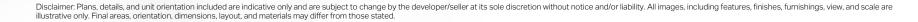
LEVEL 10

BURJ AL ARAB











BUILDING 2



N

BUILDING 02 APARTMENT TYPE 1A GROUND FLOOR

ŧ.

BURJ AL ARAB

DROP OF

GROUND FLOOR





UNIT NO	SUITE AREA		BALCONY		TOTAL AREA	
G02	61.98 SQM	667.15 SQFT	16.60 SQM	178.68 SQFT	(MIN) 78.58 SQM	(MIN) 845.83 SQFT
G06	63.68 SQM	685.45 SQFT	16.44 2SQM	176.96 SQFT	(MAX) 80.12 SQM	(MAX) 862.40 SQFT



N

BUILDING 02 APARTMENT TYPE 1A GROUND FLOOR

ŧ.

BURJ AL ARAB

DROP OF

GROUND FLOOR





UNIT NO	SUITE AREA		BALC	ONY	TOTAL AREA		
G04	63.80 SQM	686.74 SQFT	16.44 SQM	176.96 SQFT	(MIN) 80.24 SQM	(MIN) 863.70 SQFT	



BUILDING 02 APARTMENT TYPE 1C LEVEL 1, 2-6, 7, 8, 9







LEVEL 1



LEVEL 9



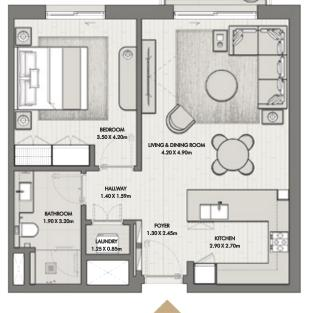








LEVEL 7



BALCONY 2.86 X 1.40m

UNIT NO	SUITE AREA		BALCONY		TOTAL AREA	
107, 208, 308, 408, 508 608, 706, 805, 902	62.15 SQM	668.98 SQFT	5.24 SQM	56.40 SQFT	(MIN) 67.39 SQM	(MIN) 725.38 SQFT
104, 204, 304, 404 504, 604	63.80 SQM	686.74 SQFT	5.24 SQM	56.40 SQFT	(MIN) 69.04 SQM	(MIN) 743.14 SQFT



BUILDING 02 APARTMENT TYPE 1C LEVEL 1, 2-6, 7, 8, 9











LEVEL 1









LEVEL 9







UNIT NO	SUITE AREA		BALCONY		TOTAL AREA	
102, 202, 206, 302, 402 406, 502, 505, 602, 704	61.98 SQM	667.15 SQFT	5.35 SQM	57.59 SQFT	(MIN) 67.33 SQM	(MIN) 724.73 SQFT
106, 207, 307, 407, 507 607, 705, 804, 901	63.68 SQM	685.45 SQFT	5.24 SQM	56.40 SQFT	(MIN) 68.92 SQM	(MIN) 741.85 SQFT



BUILDING 02 APARTMENT TYPE 1D LEVEL 8, 10









LEVEL 10

LEVEL 8



UNITNO	SUITE AREA		BALCONY		TOTAL AREA	
803	62.13 SQM	668.76 SQFT	11.57 SQM	124.54 SQFT	(MIN) 73.70 SQM	(MIN) 793.30 SQFT
1001	63.68 SQM	685.45 SQFT	11.57 SQM	124.54 SQFT	(MIN) 75.25 SQM	(MIN) 809.98 SQFT



BUILDING 02 APARTMENT TYPE 1D LEVEL 10







LEVEL 10



UNIT NO	SUITE AREA		BALCONY		TOTAL AREA	
1002	62.15 SQM	668.98 SQFT	11.57 SQM	124.54 SQFT	(MIN) 73.72 SQM	(MIN) 793.51 SQFT



N

BUILDING 02 APARTMENT TYPE 2A GROUND FLOOR

ŧ.

BURJ AL ARAB

DROP OF

GROUND FLOOR









BUILDING 02 APARTMENT TYPE 2B GROUND FLOOR









GROUDN FLOOR

UNIT NO	SUITE AREA		BALCONY		TOTAL AREA	
G01	102.04 SQM	1098.35 SQFT	29.63 SQM	318.93 SQFT	(MIN) 131.67 SQM	(MIN) 1417.28 SQFT



N

BUILDING 02 APARTMENT TYPE 2D GROUND FLOOR

ŧ.

BURJ AL ARAB

DROP OF

NEIGHBORING *







GROUND FLOOR

UNIT NO	SUITE AREA		BALCONY		TOTAL AREA	
G03	128.87 SQM	1387.14 SQFT	54.67 SQM	588.46 SQFT	(MIN) 183.54 SQM	(MIN) 1975.61 SQFT



N

BUILDING 02 APARTMENT TYPE 2F GROUND FLOOR

ŧ.

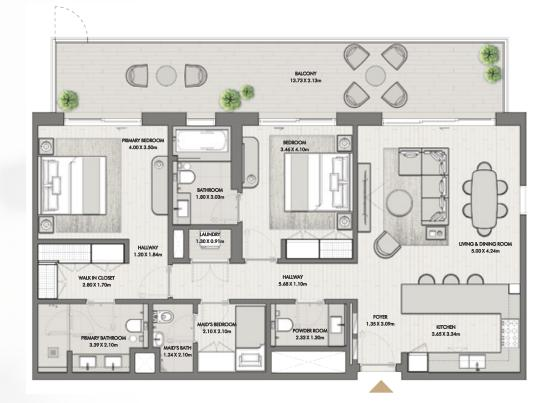
BURJ AL ARAB

DROP OF

GROUND FLOOR

NEIGHBORING *





UNIT NO	SUITE AREA		BALCONY		TOTAL AREA	
G07	115.38 SQM	1241.94 SQFT	34.30 SQM	369.20 SQFT	(MIN) 149.68 SQM	(MIN) 1611.14 SQFT



BUILDING 02 APARTMENT TYPE 2G LEVEL 1-7







LEVEL 1-7



UNIT NO	SUITE AREA		BALCONY		TOTAL AREA	
101, 201, 301, 401, 501 601, 701	102.04 SQM	1098.35 SQFT	12.40 SQM	133.47 SQFT	(MIN) 114.44 SQM	(MIN) 1231.82 SQFT
105, 205, 305, 405, 505 605, 705	103.57 SQM	1114.82 SQFT	12.58 SQM	135.41 SQFT	(MAX) 116.15 SQM	(MAX) 1250.23 SQFT

Disclaimer: Plans, details, and unit orientation included are indicative only and are subject to change by the developer/seller at its sole discretion without notice and/or liability. All images, including features, finishes, furnishings, view, and scale are illustrative only. Final areas, orientation, dimensions, layout, and materials may differ from those stated.



BUILDING 02 APARTMENT TYPE 2J LEVEL 1-6







LEVEL 1-6



UNIT NO	SUITE AREA		BALCONY		TOTAL AREA	
103, 203, 303, 403 503, 603	128.87 SQM	1387.14 SQFT	32.39 SQM	348.64 SQFT	(MIN) 161.26 SQM	(MIN) 1735.79 SQFT



N

LEVEL 2-6

LEVEL 9

LEVEL 7

BUILDING 02 APARTMENT TYPE 2L LEVEL 1, 2-9

ŧ.

BURJ AL ARAB

DROP OF

LEVEL 1

LEVEL 8

NEIGHBORING *





UNIT NO	SUITE AREA		BALC	ONY	TOTAL AREA	
108, 209, 309, 409, 509 609, 707, 806, 903	115.38 SQM	1241.94 SQFT	12.47 SQM	134.23 SQFT	(MIN) 127.85 SQM	(MIN) 1376.16 SQFT



BUILDING 02 APARTMENT TYPE 2R LEVEL 7







LEVEL 7



UNIT NO	SUITE AREA		BALCONY		TOTAL AREA	
702	131.33 SQM	1413.62 SQFT	96.54 SQM	1039.15 SQFT	(MIN) 227.87 SQM	(MIN) 2452.77 SQFT



BUILDING 02 APARTMENT TYPE 2T LEVEL 8







LEVEL 8



UNIT NO	SUITE AREA		BALCONY		TOTAL AREA	
801	102.77 SQM	1106.21 SQFT	58.99 SQM	634.96 SQFT	(MIN) 161.76 SQM	(MIN) 1741.17 SQFT



BUILDING 02 APARTMENT TYPE 2V LEVEL 10







LEVEL 10

BALCONY 13.73 X 1.40m PRIMARY BEDROOM BEDROOM 4.00 X 3.50m 3.40 X 4.10m BATHROOM 1.80 X 3.03m LAUNDRY 1.30 X 0.91m LIVING & DINING ROOM HALLWAY 1.20 X 1.84m 5.00 X 4.24m HALLWAY 5.68 X 1.10m WALK IN CLOSET 2.80 X 1.70m FOYER 1.35 X 3.09m MAID'S BEDROOM KITCHEN 2.10 X 2.10m POWDER ROOM 3.65 X 3.34m 2.33 X 1.30m PRIMARY BATHROOM 3.39 X 2.10m 1 MAID'S BATH 1.24 X 2.10m

UNIT NO	SUITE AREA		BALCONY		TOTAL AREA	
1003	115.38 SQM	1241.94 SQFT	24.16 SQM	240.06 SQFT	(MIN) 139.54 SQM	(MIN) 1501.99 SQFT



N

BUILDING 02 APARTMENT TYPE 2W LEVEL 8

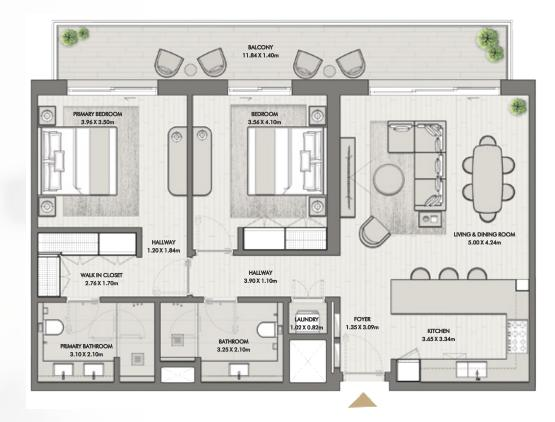
ŧ.

BURJ AL ARAB

DROP OF

NEIGHBORING *





LEVEL 8

UNIT NO	SUITE AREA		BALCONY		TOTAL AREA	
802	103.57 SQM	1114.82 SQFT	21.01 SQM	226.15 SQFT	(MIN) 124.58 SQM	(MIN) 1340.97 SQFT

Disclaimer: Plans, details, and unit orientation included are indicative only and are subject to change by the developer/seller at its sole discretion without notice and/or liability. All images, including features, finishes, furnishings, view, and scale are illustrative only. Final areas, orientation, dimensions, layout, and materials may differ from those stated.



BUILDING 3



BUILDING O3 APARTMENT TYPE 1A GROUND FLOOR


ŧ.

BURJ AL ARAB

DROP OF

NEIGHBORING *







GROUND FLOOR



UNIT NO	SUITE AREA		BALCONY		TOTAL AREA	
G04	63.69 SQM	685.55 SQFT	16.44 SQM	176.96 SQFT	(MIN) 80.13 SQM	(MIN) 862.51 SQFT



5

BUILDING O3 APARTMENT TYPE 1A GROUND FLOOR

ŧ.

BURJ AL ARAB

DROP OF

GROUND FLOOR

NEIGHBORING *





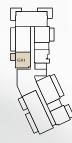
UNIT NO	SUITE AREA		BALC	CONY	TOTAL AREA	
G06	63.72 SQM	685.88 SQFT	16.44 SQM	176.96 SQFT	(MIN) 80.16 SQM	(MIN) 862.83 SQFT



BUILDING O3 APARTMENT TYPE 1B GROUND FLOOR







GROUND FLOOR



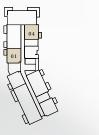
UNIT NO	SUITE AREA		BALCONY		TOTAL AREA	
G01	62.15 SQM	668.98 SQFT	8.92 SQM	96.01 SQFT	(MIN) 71.07 SQM	(MIN) 764.99 SQFT



BUILDING O3 APARTMENT TYPE 1C LEVEL 1-8, 9







LEVEL 1-8

LEVEL 9



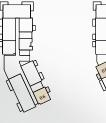
UNIT NO	SUITE AREA		BALCONY		TOTAL AREA	
101, 201, 301, 401, 501, 601, 701, 801, 901	62.15 SQM	668.98 SQFT	5.24 SQM	56.40 SQFT	(MIN) 67.37 SQM	(MIN) 725.38 SQFT
104, 204, 304, 404, 504, 604, 704, 804	63.69 SQM	685.55 SQFT	5.24 SQM	56.40 SQFT	(MAX) 68.93 SQM	(MAX) 741.96 SQFT



BUILDING O3 APARTMENT TYPE 1C LEVEL 1, 2-8, 9









LEVEL 2-8

LEVEL 1

LEVEL 9



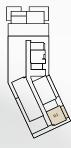
UNIT NO	SUITE AREA		BALCONY		TOTAL AREA	
208, 308, 408, 508, 608, 708, 808, 906	62.15 SQM	668.98 SQFT	5.24 SQM	56.40 SQFT	(MIN) 67.37 SQM	(MIN) 725.38 SQFT
106, 206, 306, 406, 506, 606, 706, 806, 904	63.72 SQM	685.88 SQFT	5.24 SQM	56.40 SQFT	(MAX) 68.96 SQM	(MAX) 742.28 SQFT



BUILDING O3 APARTMENT TYPE 1D LEVEL 10







GROUND FLOOR

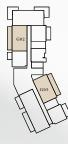


UNIT NO	SUITE AREA		BALCONY		TOTAL AREA	
1002	63.72 SQM	685.88 SQFT	11.57 SQM	124.54 SQFT	(MIN)75.29 SQM	(MIN) 810.41 SQFT

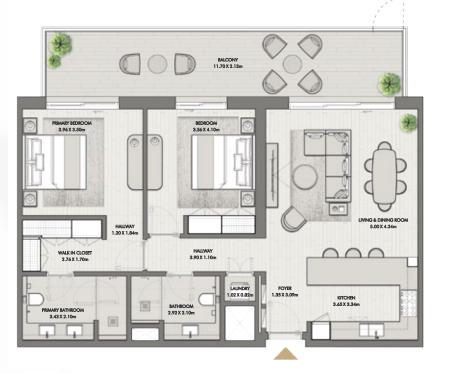


BUILDING O3 APARTMENT TYPE 2B GROUND FLOOR





GROUND FLOOR



UNIT NO	SUITE AREA		BALCONY		TOTAL AREA	
G02	102.06 SQM	1098.56 SQFT	29.84 SQM	321.19 SQFT	(MIN) 131.90 SQM	(MIN) 1419.76 SQFT
G05	103.66 SQM	1115.79 SQFT	29.63 SQM	318.93 SQFT	(MAX) 133.29 SQM	(MAX) 1434.72 SQFT





N

BUILDING O3 APARTMENT TYPE 2E GROUND FLOOR

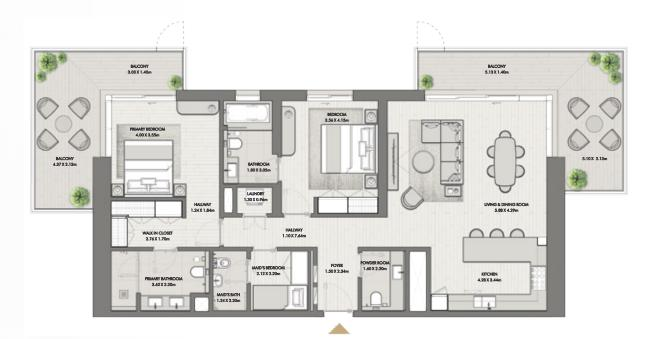
ŧ.

BURJ AL ARAB

DROP OF

NEIGHBORING ^k PARK





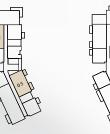
GROUND FLOOR

UNIT NO	SUITE AREA		BALCONY		TOTAL AREA	
G03	128.87 SQM	1387.14 SQFT	44.66 SQM	480.72 SQFT	(MIN) 173.53 SQM	(MIN) 1867.86 SQFT



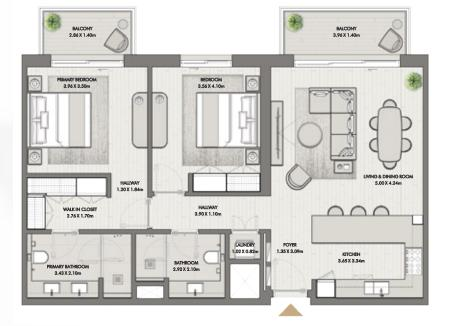
BUILDING O3 APARTMENT TYPE 2G LEVEL 1-8, 9





LEVEL 9

LEVEL 1-8



UNIT NO	SUITE AREA		BALCONY		TOTAL AREA	
102, 202, 302, 402, 502, 602, 702, 802	102.06 SQM	1098.56 SQFT	12.46 SQM	134.12 SQFT	(MIN) 114.52 SQM	(MIN) 1232.68 SQFT
105, 205, 305, 405, 505, 605, 705, 805, 903	103.66 SQM	1115.79 SQFT	12.32 SQM	132.61 SQFT	(MAX) 115.98 SQM	(MAX) 1248.40 SQFT

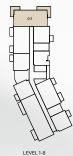




BUILDING O3 APARTMENT TYPE 2K LEVEL 1-8









UNIT NO	SUITE AREA		BALCONY		TOTAL AREA	
103, 203, 303, 403, 503, 603, 703, 803	128.87 SQM	1387.14 SQFT	31.08 SQM	334.54 SQFT	(MIN) 159.95 SQM	(MIN) 1721.69 SQFT



BUILDING O3 APARTMENT TYPE 2U LEVEL 9









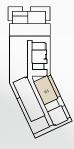
UNIT NO	SUITE AREA		BALCONY		TOTAL AREA	
902	102.77 SQM	1106.21 SQFT	57.97 SQM	623.98 SQFT	(MIN) 160.74 SQM	(MIN) 1730.19 SQFT



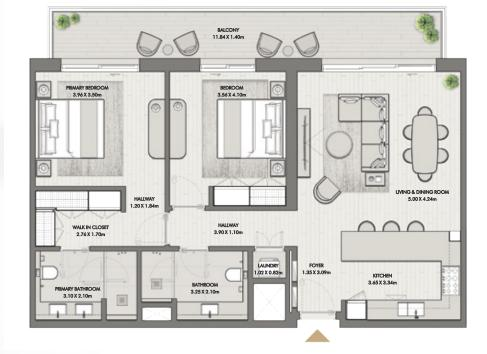
BUILDING O3 APARTMENT TYPE 2W LEVEL 10







LEVEL 10



UNIT NO	SUITE AREA		BALCONY		TOTAL AREA	
1001	103.66 SQM	1115.79 SQFT	20.87 SQM	224.64 SQFT	(MIN) 124.53 SQM	(MIN) 1340.43 SQFT

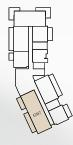


THREE BEDROOM

BUILDING O3 APARTMENT TYPE 3C GROUND FLOOR







GROUND FLOOR



UNIT NO	SUITE AREA		BALCONY		TOTAL AREA	
G07	166.22 SQM	1789.18 SQFT	42.20 SQM	454.24 SQFT	(MIN) 208.42 SQM	(MIN) 2243.41 SQFT

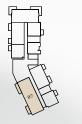


THREE BEDROOM

BUILDING O3 APARTMENT TYPE 3F LEVEL 1-8, 9

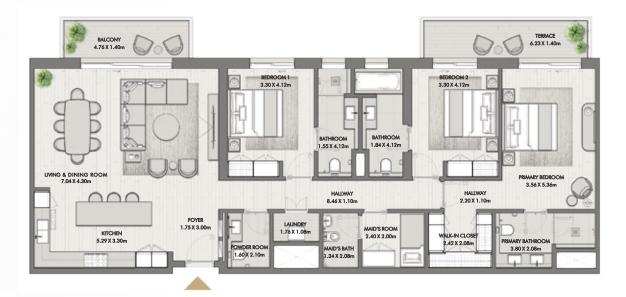






LEVEL 1-8

LEVEL 9



UNIT NO	SUITE AREA		BALCONY		TOTAL AREA	
107, 207, 307, 407, 507, 607, 707, 807, 905	166.22 SQM	1789.18 SQFT	19.70 SQM	212.05 SQFT	(MIN) 185.92 SQM	(MIN) 2001.22 SQFT

Disclaimer: Plans, details, and unit orientation included are indicative only and are subject to change by the developer/seller at its sole discretion without notice and/or liability. All images, including features, finishes, furnishings, view, and scale are illustrative only. Final areas, orientation, dimensions, layout, and materials may differ from those stated.

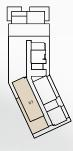


THREE BEDROOM

BUILDING O3 APARTMENT TYPE 3L LEVEL 10







LEVEL 10



UNIT NO	SUITE AREA		BALCONY		TOTAL AREA	
1003	174.23 SQM	1875.39 SQFT	85.89 SQM	924.51 SQFT	(MIN) 260.12 SQM	(MIN) 2799.91 SQFT



