




### CONTENTS

BOUT MERAAS	04
OCATION MAP	06
LUEWATERS ISLAND	08
MENITIES	10
ISION	12
BOUT THE PROJECT	18
LOOR PLANS	24



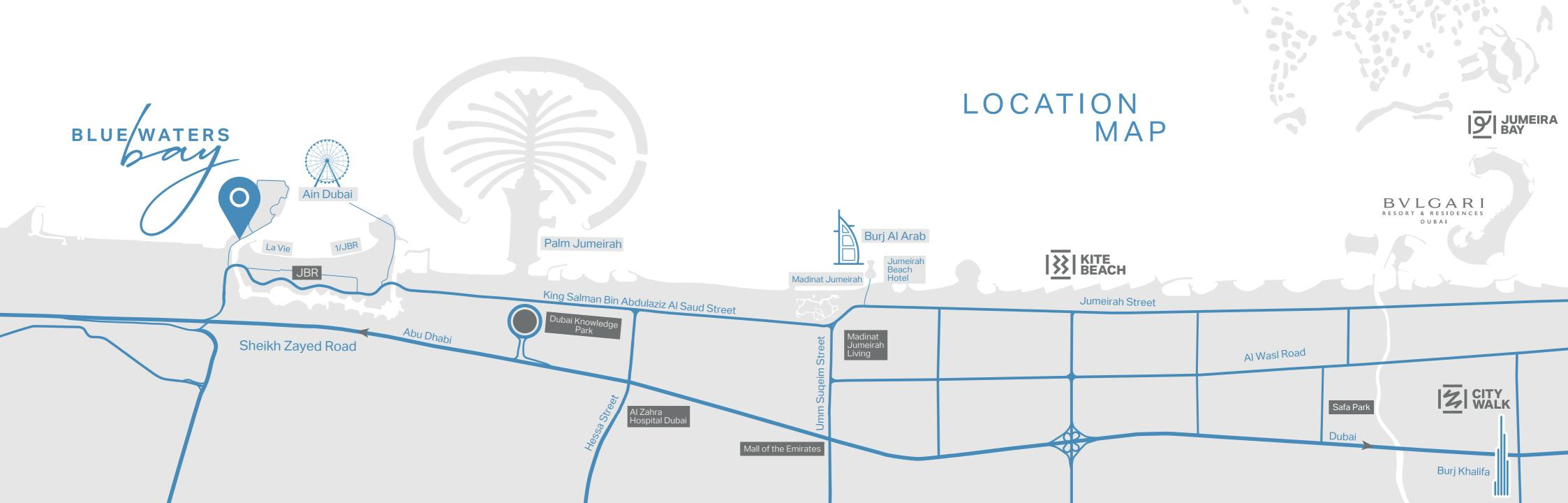





### ABOUT MERAAS

Meraas has illustrated its position as a leading master developer by creating and consistently delivering residential developments that strengthen Dubai's position as a global real estate investment destination of choice Meraas has built a powerful legacy of developing creative spaces and establishing recognisable landmarks, leading to enriching lifestyle experiences for its residents.

Its cutting-edge portfolio comprises of leading developments across waterfront, urban, and suburban locations in Dubai, such as City Walk Residences, Bluewaters Residences, Nikki Beach Residences, BVLGARI Residences and Port de La Mer, to name but a few. Meraas is synonymous with sophistication and innovation and offers best in class residential developments that appeal to a discerning, global customer.







### BLUEWATERS ISLAND

Dubai is a city with many destinations that are recognised globally, but none are quite as iconic as Bluewaters Island. Home to Ain Dubai, the world's largest observation wheel, Caesars Palace Dubai, the first and only one outside of the United States, as well as countless dining, shopping, leisure and entertainment attractions.

Bluewaters Island is situated adjacent to Jumeirah Beach Residence, Palm Jumeirah and Dubai Marina, placing it in one of the most popular and vibrant areas of the city.




### AMENITIES
















## VISION

Inspired by the Dubai lifestyle, Bluewaters Bay's contemporary architectural design and one-of-a-kind location evoke a true sense of grandeur, which has become synonymous with our beloved city.




With its open-plan apartment layouts, Bluewaters Bay has been designed to let the inside-out and the outside-in, inspiring a lifestyle that's lived in harmony with the surrounding world – from the bright lights of Bluewaters to the sparkling waters of the Arabian Gulf. Creating a home that combines the calmness and solitude of a seaside location, with the glamour and energy of a bustling destination.

A combination that is unique and embodied perfectly by Bluewaters Bay.







### ABOUT THE PROJECT

Located in the bay between Bluewaters Island and The Beach at JBR, residents will have the luxury of direct access to both destinations through the promenade. Whether you would like to have a relaxing day on the beach or dinner at an award-winning restaurant, the options are endless.

The main access point for Bluewaters Bay is directly from Bluewaters Bridge, which is linked to Sheikh Zayed Road. This vital connection makes it convenient for residents to head towards Bluewaters Island, with an easy path back towards Dubai's most major highway.

In addition to the main access, another access point is provided from the street level, which gives residents an alternative route to the Dubai Marina neighbourhood without the need to drive to Sheikh Zayed Road to reach this extremely popular area.


Rising high and taking a prominent place in the Dubai Marina and JBR skyline, Bluewaters Bay stands out given its spectacular design. The glass façade and expansive terraces give residents a sense of bringing the inside-out and the outside-in, to become one with the serene seaside surroundings.

The entrance experience takes residents through an impressive double-height lobby, with views towards to the glittering lights of the city skyline. On the first floor, one can enjoy a game of tennis, work out in a well-equipped fitness centre or dive into an infinity pool with views towards Bluewaters Island and Ain Dubai on one side, with the beach and skyline on the other.









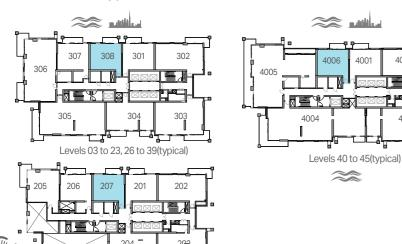
The interior spaces allow plentiful natural light to enter, which further accentuates the carefully curated finishes. In addition to the meticulous attention to detail, the spacious interior layouts are specifically designed to maximise functionality.

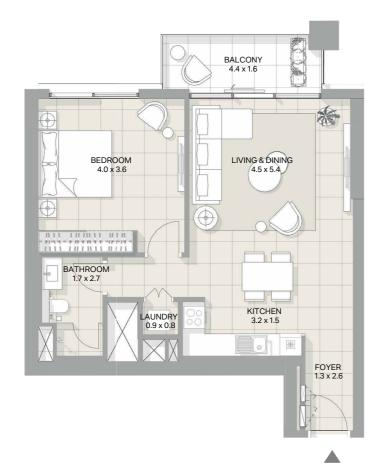
On the ground level, the promenade connects to a lush linear park, which will be a welcoming green area for residents and visitors to enjoy.

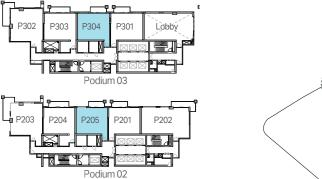




#### 1 Bedroom Type 01A





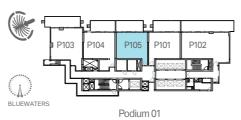


30,000.000.000	Unit no.	Suite	e Area	Balco	Balcony Area		Area
		Sqm	Sqft	Sqm	Sqft	Sqm	Sqft
	P205	67.09	722.15	7.05	75.89	74.14	798.04
Tower 1	P304	67.14	722.69	7.05	75.89	74.19	798.58
	105	67.10	722.26	7.18	77.28	74.28	799.54
	207, 308 to 2308, 2608 to 3908	67.01	721.29	7.18	77.28	74.19	798.57
	4006, 4206 to 4506	67.10	722.26	7.17	77.18	74.27	799.44
	4106	67.08	722.04	7.17	77.18	74.25	799.22

BLUEWATERS

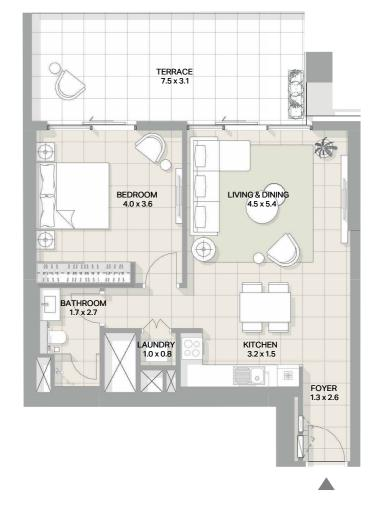
1 Bedroom Type 01A Promenade

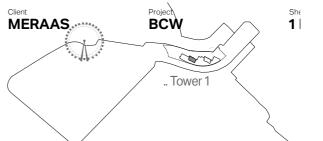












Unit no.	Suite Area		Unit no. Suite Area Balcony Area		Total Area		
	Sqm	Sqft	Sqm	Sqft	Sqm	Sqft	
P105	67.27	724.09	23.66	254.67	90.93	978.76	

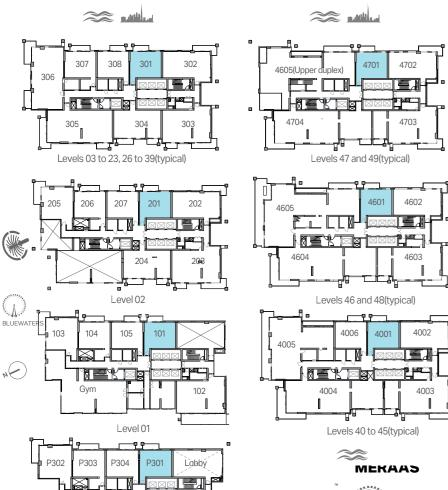
|III|MERAAS

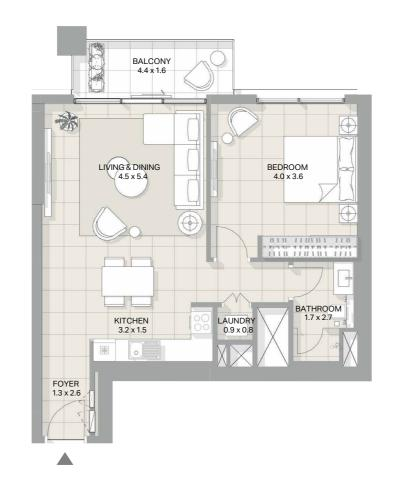






#### 1 Bedroom Type 01B



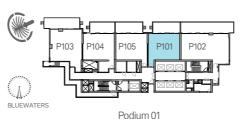


	Unit no.	Suit	e Area	Balcor	ny Area	Total Area	
		Sqm	Sqft	Sqm	Sqft	Sqm	Sqft
( Tran	P201 to P301,	67.07	721.93	7.04	75.78	74.11	797.71
Tower 1	101, 4001, 4201 to 4901	67.05	721.72	7.18	77.28	74.23	799.00
	201 to 2301, 2601 to 3901	66.97	720.86	7.18	77.28	74.15	798.14
	4101	67.03	721.50	7.18	77.28	74.21	798.78



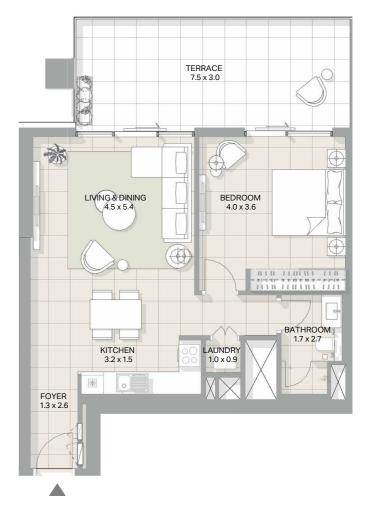
1 Bedroom Type 01B Promenade

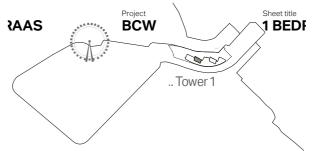












Unit no.	Suite Area		Balco	ny Area	Total Area		
	Sqm	Sqft	Sqm	Sqft	Sqm	Sqft	
P101	67.27	724.09	23.62	254.24	90.89	978.33	

|III|MERAAS



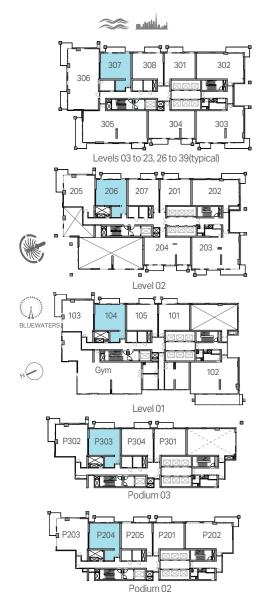
Podium 02



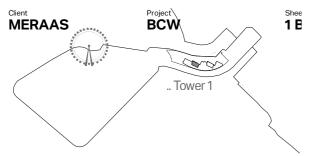




#### 1 Bedroom Type 02







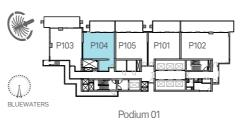
Unit no.	Suite Area		Unit no. Suite Area Balcony Area			Total Area					
	Sqm Sqft		Sqm	Sqft	Sqm	Sqft					
P204, P303	76.60	824.51	9.01	96.98	85.61	921.49					
104	76.57	824.19	9.01	96.98	85.58	921.17					
206, 307 to1707	76.37	822.04	9.08	97.74	85.45	919.78					
1807 to 2307, 2607 to 3907	76.35	821.82	9.08	97.74	85.43	919.56					





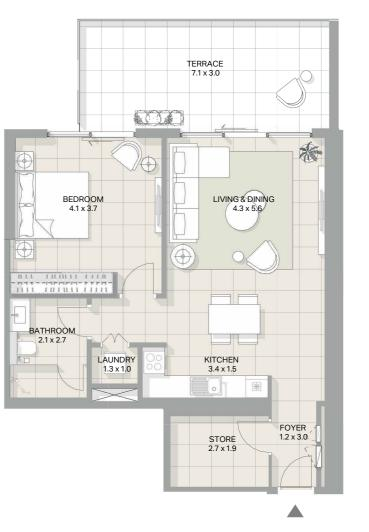
1 Bedroom Type 02 Promenade

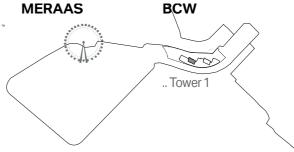












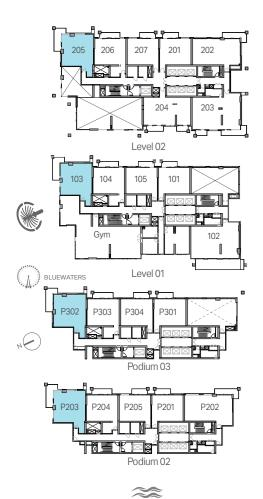
Unit no.	Suite Area		Balco	ny Area	Total Area		
	Sqm	Sqft	Sqm	Sqft	Sqm	Sqft	
P104	76.60	824.51	21.74	234.01	98.34	1058.52	

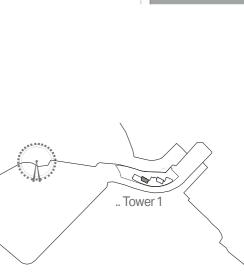




1 Bedroom Type 03







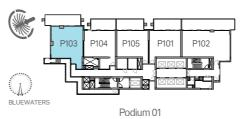


Unit no.	Suite Area		Unit no. Suite Area Balcony Area		Unit no. Suite Area Balcony Area Total Ar		Area
	Sqm	Sqft	Sqm	Sqft	Sqm	Sqft	
P203	86.86	934.95	14.64	157.58	101.50	1092.53	
P302	86.66	932.80	14.68	158.01	101.34	1090.81	
103	86.58	931.94	14.87	160.06	101.45	1092.00	
205	86.83	934.63	14.76	158.88	101.59	1093.51	



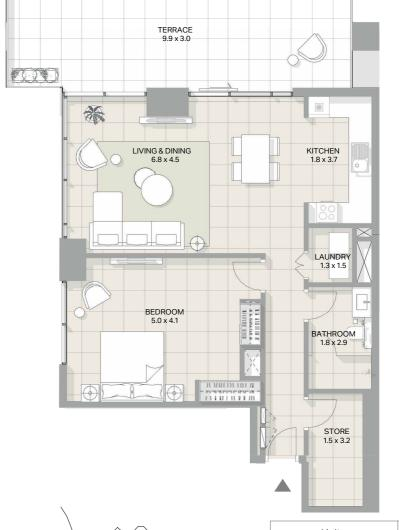
1 Bedroom Type 03 Promenade

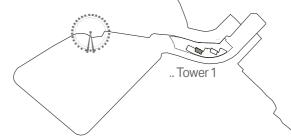












Unit no.	Suite Area		Balcor	ny Area	Total Area		
	Sqm	Sqft	Sqm	Sqft	Sqm	Sqft	
P103	86.41	930.11	30.28	325.93	116.69	1256.04	

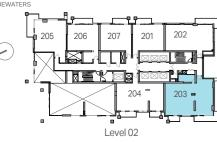


## BLUEWATERSbay

2 Bedroom Type 01

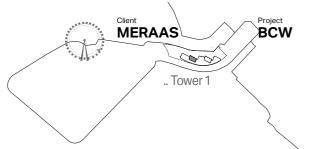






\*\*





Unit no.	Suite Area		Balco	ny Area	Total	Area
	Sqm	Sqft	Sqm	Sqft	Sqm	Sqft
203 to 2303, 2603 to 3603, 3903	136.94	1474.01	18.26	196.55	155.20	1670.56
3703, 3803	136.94	1474.01	18.25	196.44	155.19	1670.45

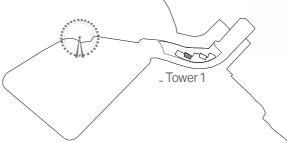


2 Bedroom Type 01 Garden









Unit no.	Suite Area		Balco	ny Area	Total Area		
	Sqm	Sqft	Sqm	Sqft	Sqm	Sqft	
102	136.94	1474.01	39.84	428.83	176.78	1902.84	





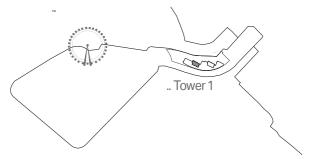
## BLUEWATERSbay

2 Bedroom Type 02







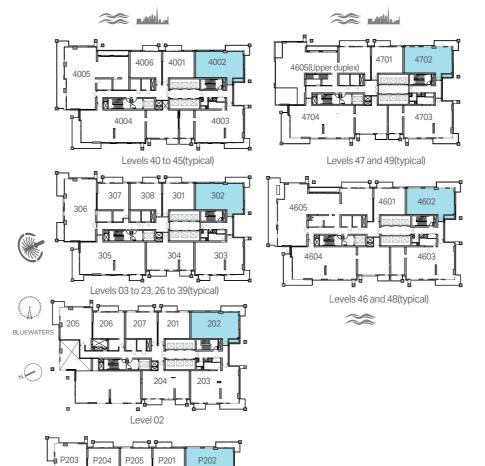


Unit no.	Suite Area		Balco	ny Area	Total Area		
	Sqm	Sqft	Sqm	Sqft	Sqm	Sqft	
204 to 2304, 2604 to 3904	109.04	1173.70	12.65	136.16	121.69	1309.86	

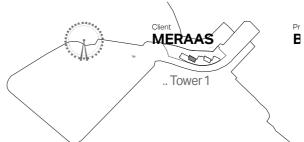


Podium 02

#### 2 Bedroom Type 03







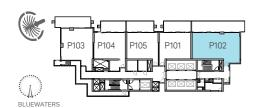
Unit no.	Suite Area		Balcony Area		Total Area	
	Sqm	Sqft	Sqm	Sqft	Sqm	Sqft
P202	102.70	1105.45	12.75	137.24	115.45	1242.69
202	102.62	1104.59	12.71	136.81	115.33	1241.40
302 to 1702, 2002 to 2302,	102.38	1102.01	12.71	136.81	115.09	1238.82
1802 to 1902, 2602 to 3902	102.38	1102.01	12.72	136.92	115.10	1238.92
4002 to 4502	102.95	1108.14	12.59	135.52	115.54	1243.66
4602, 4802	102.95	1108.14	12.55	135.09	115.50	1243.23
4702, 4902	103.08	1109.54	12.75	137.24	115.83	1246.78





2 Bedroom Type 03 Promenade



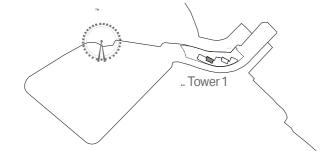






Podium 01

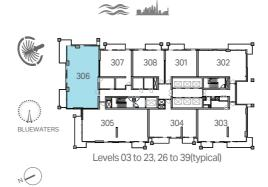




Unit no.	Suite Area		Balco	ny Area	Total Area		
	Sqm	Sqft	Sqm	Sqft	Sqm	Sqft	
P102	103.3	1111.91	45.44	489.11	148.74	1601.02	

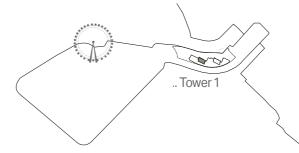


3 Bedroom Type 01



\*\*\*





Unit no.	Suite Area		Balcony Area		Total Area	
	Sqm	Sqft	Sqm	Sqft	Sqm	Sqft
306-2306, 2606 to 3906	162.66	1750.86	24.67	265.55	187.33	2016.41

|III|MERAAS



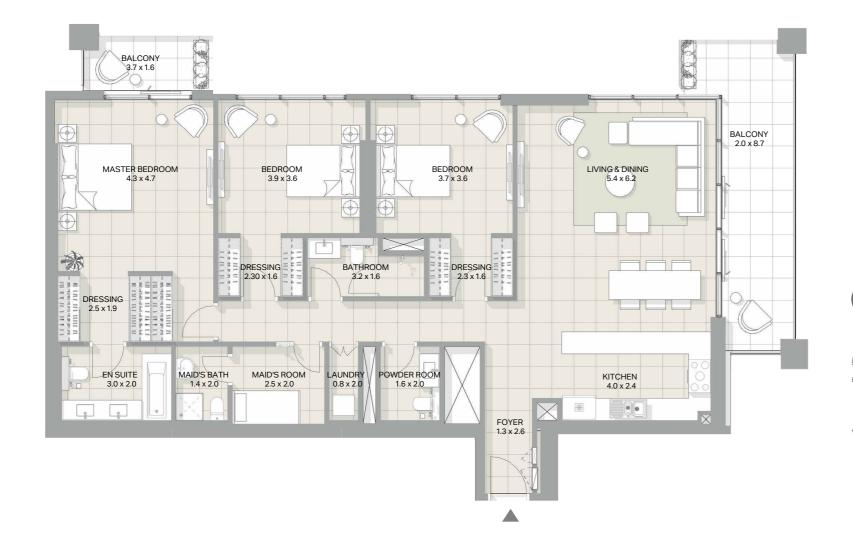


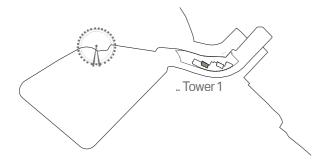
3 Bedroom Type 02









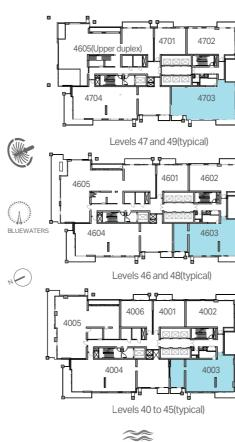


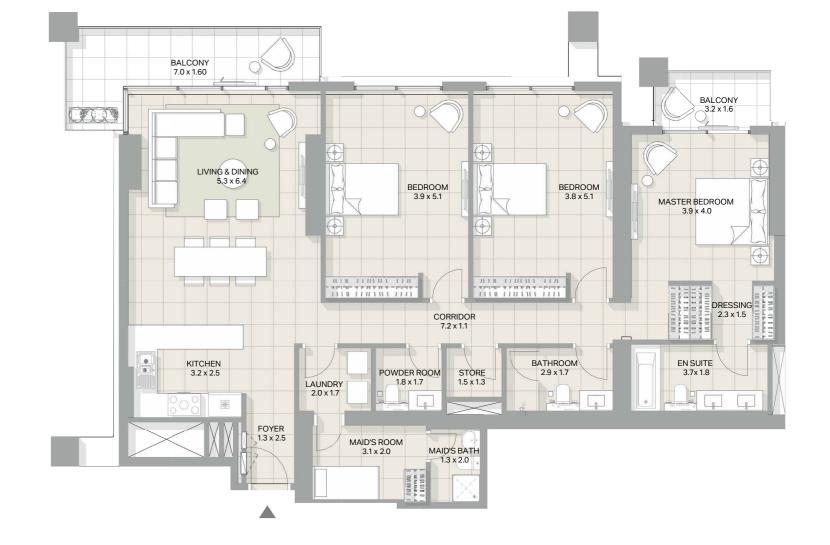
Unit no.	Suite Area		Balcony Area		Total Area	
	Sqm	Sqft	Sqm	Sqft	Sqm	Sqft
305 to1705	164.86	1775.54	25.30	272.33	190.16	2046.87
1805 to 2305, 2605 to 3905	164.85	1774.43	25.31	272.43	190.16	2046.8

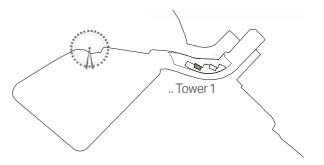


3 Bedroom Type 03









Unit no.	Suite Area		Balcony Area		Total Area	
	Sqm	Sqft	Sqm	Sqft	Sqm	Sqft
4003 to 4903	170.71	1837.51	18.24	196.33	188.95	2033.84





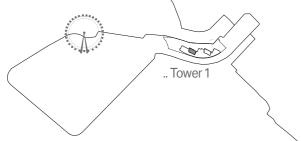
4 Bedroom Type 01







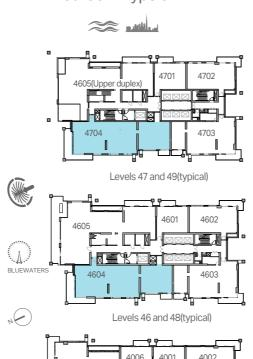




Unit no.	Suite Area		Balcony Area		Total Area	
	Sqm	Sqft	Sqm	Sqft	Sqm	Sqft
4005 to 4505	224.68	2418.43	57.56	619.57	282.24	3038.00

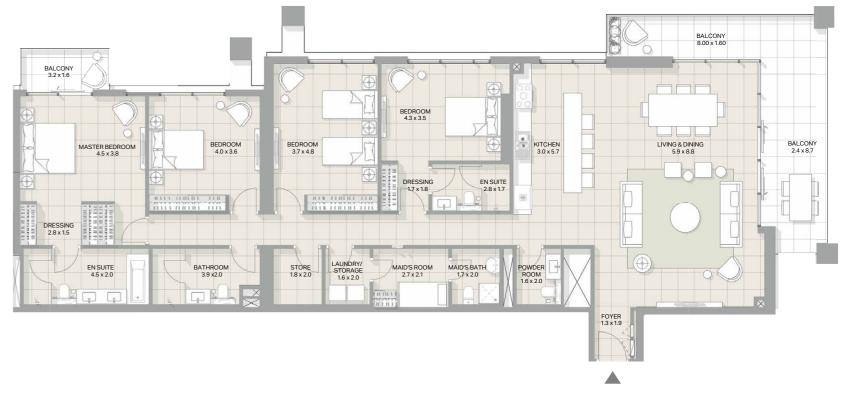


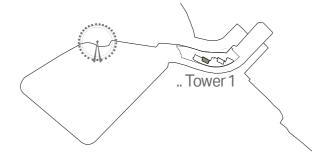
4 Bedroom Type 02



Levels 40 to 45(typical)

**\*\*** 

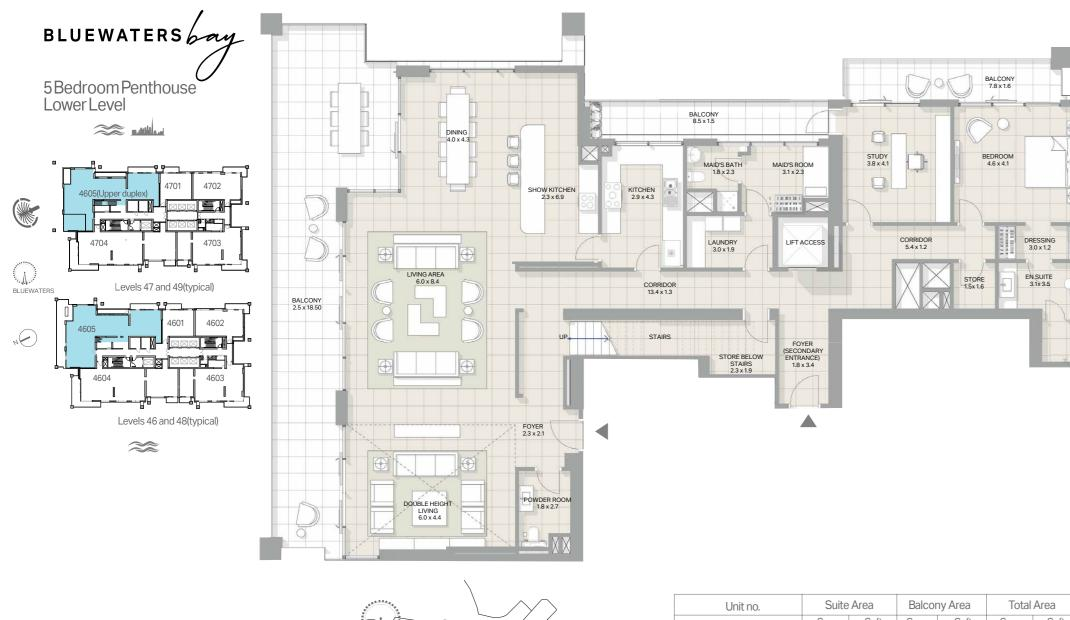




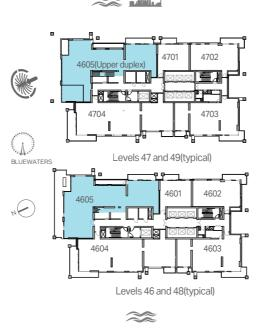
Unit no.	Suite Area		Balcony Area		Total Area	
	Sqm	Sqft	Sqm	Sqft	Sqm	Sqft
4004	233.97	2518.43	34.58	372.22	268.55	2890.65
4104 to 4504	234.04	2519.18	34.58	372.22	268.62	2891.40
4604 & 4804	234.09	2519.72	34.61	372.54	268.70	2892.26
4704 & 4904	234.03	2519.07	34.58	372.21	268.61	2891.29





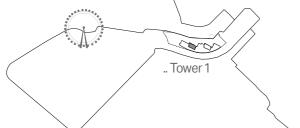








Unit no.	Suite Area		Balcony Area		Total Area	
	Sqm	Sqft	Sqm	Sqft	Sqm	Sqft
4605, 4805	521.01	5608.10	118.02	1270.36	639.03	6878.46



Unit no.	Suite Area		Balcony Area		Total Area	
	Sqm	Sqft	Sqm	Sqft	Sqm	Sqft
4605, 4805	521.01	5608.10	118.02	1270.36	639.03	6878.46







