





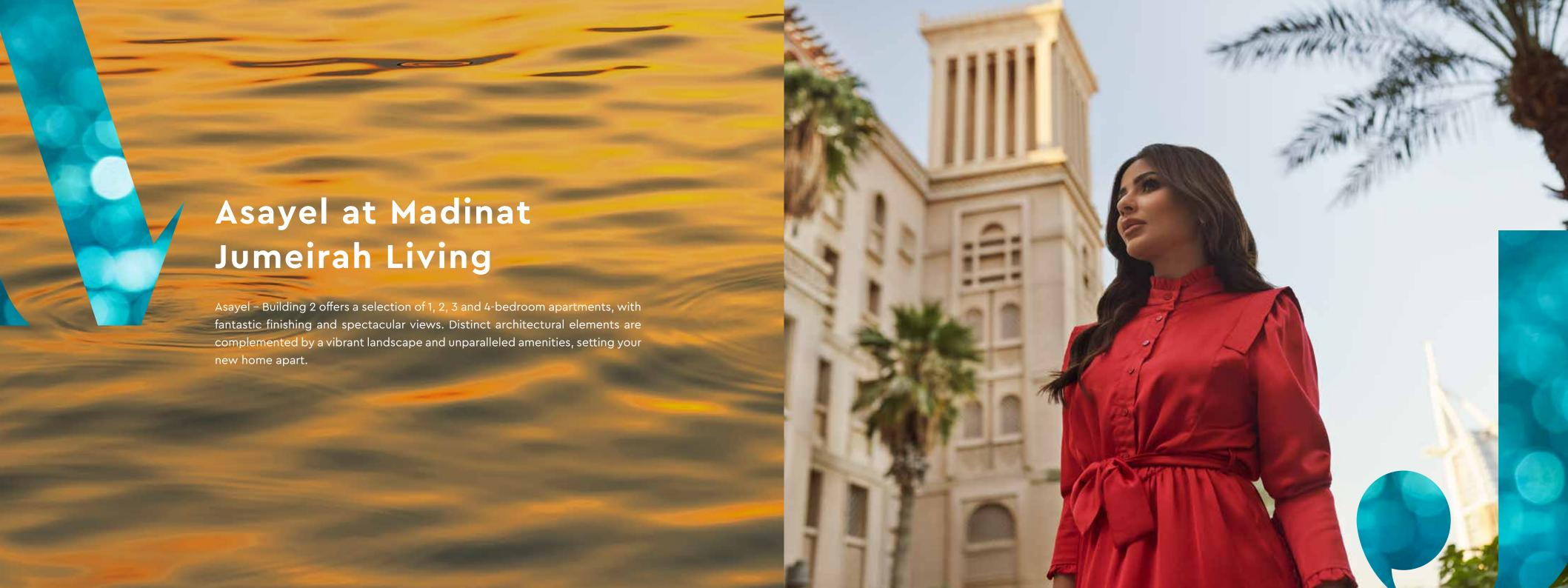


## Madinat Jumeirah Living Come home to it all

Madinat Jumeirah Living is a characterful and warm collection of residences surrounded by delightful wadis and oases that offer a relief from monotony. It is an exclusive address at a privileged location in the city. Come home to the best of Dubai at your doorstep. Come home to it all at Madinat Jumeirah Living.



























# Community Come home to a welcoming neighbourhood

A central pedestrian walkway meanders through Madinat Jumeirah Living, providing access to private community entrances. Communal roof terraces with BBQ areas also offer magnificent views of Madinat Jumeirah, Burj Al Arab and the sea, while facilities include:



DAY CARE CENTRES



PLAY AREAS



FITNESS CENTRES



SWIMMING POOLS



PARKS AND OPEN SPACES



DIRECT AIRCONDITIONED
FOOTBRIDGE CONNECTED
TO MADINAT JUMEIRAH
RESORT



### Madinat Jumeirah living Master Plan





#### APARTMENT TYPE D

LEVEL 1,2







	UNI	T NO.	SUITE AREA		BALCONY AREA		TOTAL AREA	
	108	208	SQM	SQFT	SQM	SQFT	SQM	SQFT
			66.25	713.1	10.71	115.3	76.96	828.4
1								

#### APARTMENT TYPE D

LEVEL 3







UNI	T NO.		SUITE		BALCONY AREA		TOTAL AREA	
308		SQM	SQFT	SQM	SQFT	SQM	SQFT	
		66.19	712.4	10.71	115.3	76.90	827.7	

#### 1 BEDROOM

### APARTMENT TYPE D LEVEL 4







UNI	T NO.	SUITE BALCO AREA ARE			TO'	TAL	
408		SQM	SQFT	SQM	SQFT	SQM	SQFT
		66.25	713.1	11.04	118.8	77.29	831.9

Disclaimer: Plans, details and unit orientation included are indicative only and are subject to change by the developer/seller at its sole discretion without notice and/or liability. All images, including features, finishes, furnishings, view and scale are illustrative only. Final areas, orientation, dimensions, layout and materials may differ from those stated.

#### APARTMENT TYPE D

LEVEL 5







UNI	T NO.	SUITE BALCON' AREA AREA		BALCONY AREA			TAL
508		SQM	SQFT	SQM	SQFT	SQM	SQFT
		66.19	712.4	11.27	121.3	77.46	833.7

#### 1 BEDROOM

### APARTMENT TYPE E LEVEL 1







UNI	T NO.	-	SUITE		BALCONY AREA		TAL
109		SQM	SQFT	SQM	SQFT	SQM	SQFT
		80.26	863.9	7.24	77.9	87.50	941.8

Disclaimer: Plans, details and unit orientation included are indicative only and are subject to change by the developer/seller at its sole discretion without notice and/or liability. All images, including features, finishes, furnishings, view and scale are illustrative only. Final areas, orientation, dimensions, layout and materials may differ from those stated.

#### APARTMENT TYPE E

LEVEL 2, 3, 4 & 5







UNI	T NO.	SUITE		BALCONY AREA		TOTAL AREA	
209	309	SQM	SQFT	SQM	SQFT	SQM	SQFT
409	509	80.32	864.5	7.24	77.9	87.56	942.4

#### 1 BEDROOM

### APARTMENT TYPE F LEVEL 1







UNIT NO.	SU	ITE EA		CONY		
107	SQM	SQFT	SQM	SQFT	SQM	SQFT
	77.45	833.6	8.91	95.9	86.36	929.5

Disclaimer: Plans, details and unit orientation included are indicative only and are subject to change by the developer/seller at its sole discretion without notice and/or liability. All images, including features, finishes, furnishings, view and scale are illustrative only. Final areas, orientation, dimensions, layout and materials may differ from those stated.

### APARTMENT TYPE F LEVEL 2







UNIT NO.	SUI AR		BALCONY AREA		TOTAL AREA	
207	SQM	SQFT	SQM	SQFT	SQM	SQFT
	77.45	833.6	23.22	249.9	100.67	1083.5
	77.110	000.0	LUILE	2.0.0	100.07	

#### 1 BEDROOM

### APARTMENT TYPE F LEVEL 3







UNIT NO.	SU	ITE EA	BALCONY AREA		TOTAL AREA	
307	SQM	SQFT	SQM	SQFT	SQM	SQFT
	77.45	833.6	7.62	82.0	85.07	915.6

Disclaimer: Plans, details and unit orientation included are indicative only and are subject to change by the developer/seller at its sole discretion without notice and/or liability. All images, including features, finishes, furnishings, view and scale are illustrative only. Final areas, orientation, dimensions, layout and materials may differ from those stated.

#### APARTMENT TYPE F

LEVEL 4







QM	SQFT	SQM	SQFT	SQM	SQFT
7.45	833.6	7.28	78.3	84.73	911.9
				am carr cam carr	am our roum our roum

#### 1 BEDROOM

### APARTMENT TYPE F LEVEL 5







UNIT NO.	SU AR		BALCONY AREA		TOTAL AREA	
507	SQM	SQFT	SQM	SQFT	SQM	SQFT
	77.33	832.3	7.30	78.5	84.63	910.8

Disclaimer: Plans, details and unit orientation included are indicative only and are subject to change by the developer/seller at its sole discretion without notice and/or liability. All images, including features, finishes, furnishings, view and scale are illustrative only. Final areas, orientation, dimensions, layout and materials may differ from those stated.

#### APARTMENT TYPE A

LEVEL 1, 2, 3, 4 & 5







UNI	T NO.		SUITE AREA		CONY	TOTAL AREA	
101	201	SQM	SQFT	SQM	SQFT	SQM	SQFT
301	401	66.22	712.8	6.92	74.4	73.14	787.2
501							

#### 1 BEDROOM

#### APARTMENT TYPE A

LEVEL 1







UNIT N	0	SUITE AREA		BALCONY AREA		TOTAL AREA	
105	SQM	SQFT	SQM	SQFT	SQM	SQFT	
	66.22	712.8	6.72	72.3	72.94	785.1	

Disclaimer: Plans, details and unit orientation included are indicative only and are subject to change by the developer/seller at its sole discretion without notice and/or liability. All images, including features, finishes, furnishings, view and scale are illustrative only. Final areas, orientation, dimensions, layout and materials may differ from those stated.

#### APARTMENT TYPE A

LEVEL 1, 2 & 3







UNIT	NO.	SU			CONY	TOTAL AREA	
112	212	SQM	SQFT	SQM	SQFT	SQM	SQFT
312		66.22	712.8	6.89	74.1	73.11	786.9

#### 1 BEDROOM

#### APARTMENT TYPE A

LEVEL 1, 2 & 3







	UNIT NO	NIT NO.		SUITE AREA		BALCONY AREA		TOTAL AREA	
113	213	313	SQM	SQFT	SQM	SQFT	SQM	SQFT	
			66.63	717.2	6.56	70.6	73.19	787.8	

Disclaimer: Plans, details and unit orientation included are indicative only and are subject to change by the developer/seller at its sole discretion without notice and/or liability. All images, including features, finishes, furnishings, view and scale are illustrative only. Final areas, orientation, dimensions, layout and materials may differ from those stated.

#### APARTMENT TYPE A

LEVEL 2 & 3







UNIT	ΓNO.	SU	ITE EA	BALCONY AREA				
205	305	SQM	SQFT	SQM	SQFT	SQM	SQFT	
		66.22	712.8	6.56	70.6	72.78	783.4	

#### 1 BEDROOM

#### APARTMENT TYPE A

LEVEL 4







UNI	T NO.	SUITE AREA		BALCONY AREA		TOTAL AREA	
405		SQM	SQFT	SQM	SQFT	SQM	SQFT
		66.22	712.8	6.90	74.2	73.12	787.0

Disclaimer: Plans, details and unit orientation included are indicative only and are subject to change by the developer/seller at its sole discretion without notice and/or liability. All images, including features, finishes, furnishings, view and scale are illustrative only. Final areas, orientation, dimensions, layout and materials may differ from those stated.

#### APARTMENT TYPE A

LEVEL 4 & 5





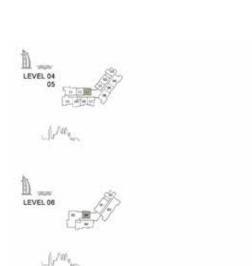


UNIT	NO.		ITE EA		CONY		TAL
412	512	SQM	SQFT	SQM	SQFT	SQM	SQF1
		66.22	712.8	6.91	74.3	73.13	787.1

#### 1 BEDROOM

#### APARTMENT TYPE A

LEVEL 4,5 & 6







UNIT NO.		SUITE AREA		BALCONY AREA		TOTAL AREA		
413	513	606	SQM	SQFT	SQM	SQFT	SQM	SQFT
			66.63	717.2	6.59	70.9	73.22	788.1

Disclaimer: Plans, details and unit orientation included are indicative only and are subject to change by the developer/seller at its sole discretion without notice and/or liability. All images, including features, finishes, furnishings, view and scale are illustrative only. Final areas, orientation, dimensions, layout and materials may differ from those stated.

#### APARTMENT TYPE A

LEVEL 5







UNI.	T NO.	SU		BALCONY AREA			TAL
505		SQM	SQFT	SQM	SQFT	SQM	SQF
		66.22	712.8	6.91	74.3	73.13	787.

#### 1 BEDROOM

#### APARTMENT TYPE A

LEVEL 7







UNI	ΓNO.	SU			CONY		TAL
705		SQM	SQFT	SQM	SQFT	SQM	SQFT
		66.66	717.5	6.59	70.9	73.25	788.4

Disclaimer: Plans, details and unit orientation included are indicative only and are subject to change by the developer/seller at its sole discretion without notice and/or liability. All images, including features, finishes, furnishings, view and scale are illustrative only. Final areas, orientation, dimensions, layout and materials may differ from those stated.

### APARTMENT TYPE A LEVEL G







UNIT NO.	SUITE AREA			CONY	TOTAL AREA		
G01	SQM	QM SQFT		SQFT	SQM	SQFT	
	66.28	713.4	23.40	251.8	89.68	965.2	

#### 1 BEDROOM

### APARTMENT TYPE A LEVEL G







UNIT NO.	SUITE AREA			CONY	TOTAL AREA		
G05	SQM	SQFT	SQM	SQFT	SQM	SQFT	
	66.28	713.4	29.07	312.9	95.35	1026.3	

Disclaimer: Plans, details and unit orientation included are indicative only and are subject to change by the developer/seller at its sole discretion without notice and/or liability. All images, including features, finishes, furnishings, view and scale are illustrative only. Final areas, orientation, dimensions, layout and materials may differ from those stated.

### APARTMENT TYPE A LEVEL G







UNIT NO.		SUITE BALCON AREA AREA				TAL
G11	SQM	SQM SQFT		SQFT	SQM	SQFT
	66.23	712.9	24.39	262.5	90.62	975.4

#### 1 BEDROOM

### APARTMENT TYPE A LEVEL G







UNIT NO.	SUITE AREA			CONY	TOTAL AREA		
G12	SQM	SQFT	SQM	SQFT	SQM	SQFT	
	66.69	717.8	24.14	259.8	90.83	977.6	

Disclaimer: Plans, details and unit orientation included are indicative only and are subject to change by the developer/seller at its sole discretion without notice and/or liability. All images, including features, finishes, furnishings, view and scale are illustrative only. Final areas, orientation, dimensions, layout and materials may differ from those stated.

#### APARTMENT TYPE A1

LEVEL 1 & 2







UNIT	UNIT NO.		SUITE AREA		CONY	TOTAL AREA		
102	202	SQM	SQFT	SQM	SQFT	SQM	SQFT	
		68.14	733.4	6.55	70.5	74.69	803.9	

#### 1 BEDROOM

#### APARTMENT TYPE A1

LEVEL 3







UNIT NO		SUITE AREA		CONY	TOTAL AREA		
302	SQM	SQFT	SQM	SQFT	SQM	SQFT	
	68.15	733.5	6.57	70.7	74.72	804.2	

Disclaimer: Plans, details and unit orientation included are indicative only and are subject to change by the developer/seller at its sole discretion without notice and/or liability. All images, including features, finishes, furnishings, view and scale are illustrative only. Final areas, orientation, dimensions, layout and materials may differ from those stated.

#### APARTMENT TYPE A1

LEVEL 4







UNIT NO.		SUITE AREA			CONY	TOTAL AREA		
402		SQM	SQFT	SQM	SQFT	SQM	SQF1	
		68.14	733.4	6.57	70.7	74.71	804.1	

#### 1 BEDROOM

### APARTMENT TYPE A1 LEVEL 5







UNIT	UNIT NO.		SUITE AREA		CONY	TOTAL AREA		
502		SQM	SQFT	SQM	SQFT	SQM	SQFT	
		68.14	733.4	6.58	70.8	74.72	804.2	

Disclaimer: Plans, details and unit orientation included are indicative only and are subject to change by the developer/seller at its sole discretion without notice and/or liability. All images, including features, finishes, furnishings, view and scale are illustrative only. Final areas, orientation, dimensions, layout and materials may differ from those stated.

### APARTMENT TYPE A1 LEVEL G







UNIT NO.		SUITE		CONY	TOTAL AREA		
G02	SQM	SQFT	SQM	SQFT	SQM	SQF	
	68.33	735.5	27.31	293.9	95.64	1029.4	

#### 1 BEDROOM

### APARTMENT TYPE C LEVEL 1







UNIT	NO.	SU			CONY	TOTAL AREA		
103		SQM	SQFT	SQM	SQFT	SQM	SQFT	
		68.01	732.0	6.34	68.2	74.35	800.2	

Disclaimer: Plans, details and unit orientation included are indicative only and are subject to change by the developer/seller at its sole discretion without notice and/or liability. All images, including features, finishes, furnishings, view and scale are illustrative only. Final areas, orientation, dimensions, layout and materials may differ from those stated.

#### APARTMENT TYPE C

LEVEL 2, 3, 4, 5 & 6





UNI	ΓNO.	SUI			CONY	TO'	
203	303	SQM	SQFT	SQM	SQFT	SQM	S
403	503	68.01	732.0	6.52	70.1	74.53	80
602							

#### Disclaimer: Plans, details and unit orientation included are indicative only and are subject to change by the developer/seller at its sole discretion without notice and/or liability. All images, including features, finishes, furnishings, view and scale are illustrative only. Final areas, orientation, dimensions, layout and materials may differ from those stated.

#### 1 BEDROOM

#### APARTMENT TYPE C LEVEL G







UNIT NO.	SU		BALCONY TOTAL AREA			
G03	SQM	SQFT	SQM	SQFT	SQM	SQFT
	65.15	701.2	32.26	347.2	97.41	1048.4

### APARTMENT TYPE D LEVEL G







UNIT NO.	SUITE AREA			CONY	TOTAL AREA		
G07	SQM	SQFT	SQM	SQFT	SQM	SQFT	
	66.32	713.8	21.10	227.1	87.42	940.9	

#### 1 BEDROOM

#### APARTMENT TYPE E LEVEL G







UNIT NO.	-	SUITE AREA		BALCONY AREA		TAL
G08	SQM	SQFT	SQM	SQFT	SQM	SQFT
	80.29	864.2	21.69	233.4	101.98	1097.6

Disclaimer: Plans, details and unit orientation included are indicative only and are subject to change by the developer/seller at its sole discretion without notice and/or liability. All images, including features, finishes, furnishings, view and scale are illustrative only. Final areas, orientation, dimensions, layout and materials may differ from those stated.

#### APARTMENT TYPE A2

LEVEL 1, 2, 3, 4 & 5



h	MIN LOS	0
***		
3.3	L. A. S.	1

UNI	T NO.	SUI		BALCONY TOTAL AREA AREA			
110	210	SQM	SQFT	SQM	SQFT	SQM	SQFT
310	410	115.99	1248.5	8.42	90.6	124.41	1339.1
510							

# 2 BEDROOM

# APARTMENT TYPE A2 LEVEL G







AR	EA .		CONY REA	TOTAL AREA	
SQM	SQFT	SQM	SQFT	SQM	SQFT
107.48	1156.9	38.70	416.5	146.18	1573.4
	SQM		7.0	SQM SQFT SQM SQFT	SQM SQFT SQM SQFT SQM

Disclaimer: Plans, details and unit orientation included are indicative only and are subject to change by the developer/seller at its sole discretion without notice and/or liability. All images, including features, finishes, furnishings, view and scale are illustrative only. Final areas, orientation, dimensions, layout and materials may differ from those stated.

#### APARTMENT TYPE E

LEVEL 1, 2 & 3







UNI	UNIT NO.		SUITE		BALCONY TOTAL AREA		
104	204	SQM	SQFT	SQM	SQFT	SQM	SQFT
304		118.38	1274.2	7.54	81.1	125.92	1355.3

# 2 BEDROOM

# APARTMENT TYPE E

LEVEL 1







UNI	T NO.	SUI AR			BALCONY TOTAL AREA AREA		
106		SQM	SQFT	SQM	SQFT	SQM	SQFT
		118.54	1275.9	7.49	80.6	126.03	1356.5

Disclaimer: Plans, details and unit orientation included are indicative only and are subject to change by the developer/seller at its sole discretion without notice and/or liability. All images, including features, finishes, furnishings, view and scale are illustrative only. Final areas, orientation, dimensions, layout and materials may differ from those stated.

# APARTMENT TYPE E

LEVEL 1







UNIT NO.	SUITE AREA		BALCONY AREA			TAL
111	SQM	SQFT	SQM	SQFT	SQM	SQFT
	118.59	1276.5	7.44	80.0	126.03	1356.5

# 2 BEDROOM

# APARTMENT TYPE E

LEVEL 2







UNI	T NO.	SU		BALCONY AREA			
206		SQM	SQFT	SQM	SQFT	SQM	SQFT
		118.54	1275.9	7.54	81.1	126.08	1357.0

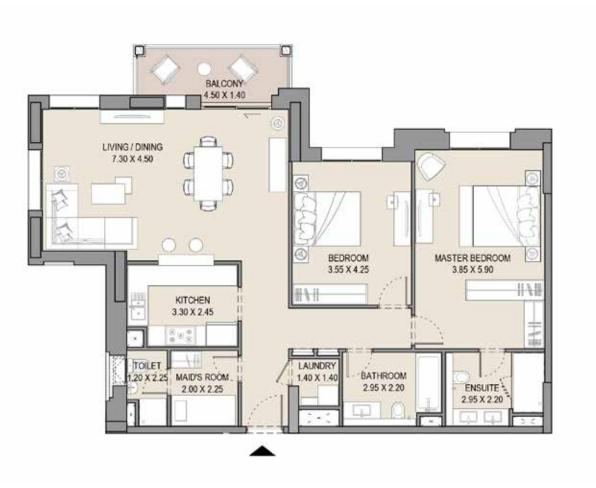
Disclaimer: Plans, details and unit orientation included are indicative only and are subject to change by the developer/seller at its sole discretion without notice and/or liability. All images, including features, finishes, furnishings, view and scale are illustrative only. Final areas, orientation, dimensions, layout and materials may differ from those stated.

#### APARTMENT TYPE E

LEVEL 2 & 3







UNI	T NO.		SUITE AREA				TAL
211	311	SQM	SQFT	SQM	SQFT	SQM	SQFT
		118.59	1276.5	7.71	83.0	126.30	1359.5

# 2 BEDROOM

#### APARTMENT TYPE E

LEVEL 3, 4 & 5







UNI	ΓNO.	SUI AR			CONY	TO'	TAL EA
306	406	SQM	SQFT	SQM	SQFT	SQM	SQFT
506		118.54	1275.9	7.53	81.6	126.07	1357.5

Disclaimer: Plans, details and unit orientation included are indicative only and are subject to change by the developer/seller at its sole discretion without notice and/or liability. All images, including features, finishes, furnishings, view and scale are illustrative only. Final areas, orientation, dimensions, layout and materials may differ from those stated.

#### APARTMENT TYPE E

LEVEL 4 & 5







UNI	ΓNO.		SUITE BALCONY AREA AREA				TAL
404	504	SQM	SQFT	SQM	SQFT	SQM	SQFT
		118.38	1274.2	7.56	81.3	125.94	1355.5

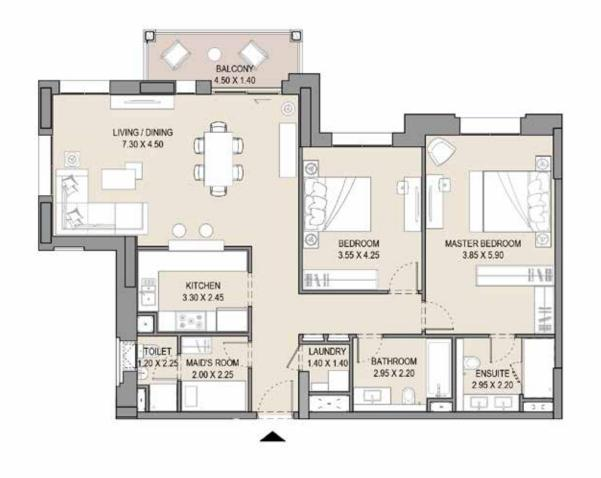
# 2 BEDROOM

#### APARTMENT TYPE E

LEVEL 4 & 5







UNIT	ΓNO.	SUI			CONY		TOTAL AREA	
411	511	SQM	SQFT	SQM	SQFT	SQM	SQFT	
		118.59	1276.5	7.53	81.0	126.12	1357.5	

Disclaimer: Plans, details and unit orientation included are indicative only and are subject to change by the developer/seller at its sole discretion without notice and/or liability. All images, including features, finishes, furnishings, view and scale are illustrative only. Final areas, orientation, dimensions, layout and materials may differ from those stated.

#### APARTMENT TYPE E LEVEL G







UNIT NO.	SUITE AREA			CONY	TO'	TAL
G06	SQM	SQFT	SQM	SQFT	SQM	SQFT
	118.83	1279.0	45.72	492.1	164.55	1771.1

# 2 BEDROOM

#### APARTMENT TYPE E LEVEL G







UNIT NO.	-			CONY		TAL
G10	SQM	SQFT	SQM	SQFT	SQM	SQFT
	118.82	1278.9	47.86	515.6	166.68	1794.5

Disclaimer: Plans, details and unit orientation included are indicative only and are subject to change by the developer/seller at its sole discretion without notice and/or liability. All images, including features, finishes, furnishings, view and scale are illustrative only. Final areas, orientation, dimensions, layout and materials may differ from those stated.

# APARTMENT TYPE E2 LEVEL G







UNIT NO.			BALCONY AREA			
G04	SQM	SQFT	SQM	SQFT	SQM	SQFT
	111.05	1195.3	47.49	511.2	158.54	1706.5

# 2 BEDROOM

# APARTMENT TYPE H





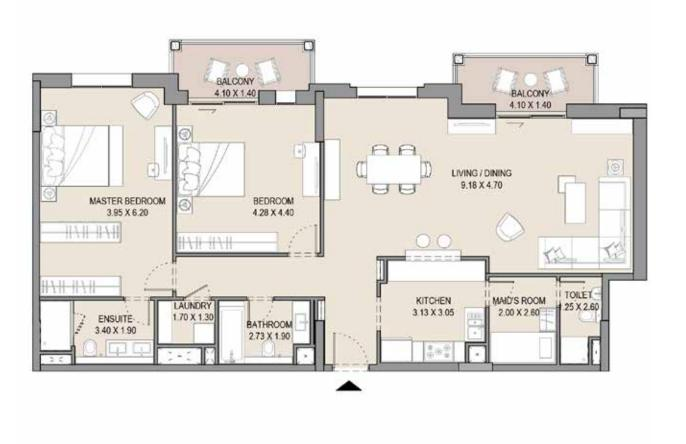
UNIT NO.	SUITE AREA		BALCONY AREA		TOTAL AREA	
601	SQM	SQFT	SQM	SQFT	SQM	SQFT
	135.57	1459.2	13.49	145.2	149.06	1604.4

Disclaimer: Plans, details and unit orientation included are indicative only and are subject to change by the developer/seller at its sole discretion without notice and/or liability. All images, including features, finishes, furnishings, view and scale are illustrative only. Final areas, orientation, dimensions, layout and materials may differ from those stated.

# APARTMENT TYPE H







UNIT NO.	DALOGITI		TOTAL AREA			
701	SQM	SQFT	SQM	SQFT	SQM	SQFT
	135.64	1460.0	13.49	145.2	149.13	1605.2

3 BEDROOM

APARTMENT TYPE C

LEVEL 6





UNIT NO.	SUITE AREA		BALCONY AREA		TOTAL AREA	
604	SQM	SQFT	SQM	SQFT	SQM	SQFT
	171.93	1850.6	13.94	150.0	185.87	2000.6

Disclaimer: Plans, details and unit orientation included are indicative only and are subject to change by the developer/seller at its sole discretion without notice and/or liability. All images, including features, finishes, furnishings, view and scale are illustrative only. Final areas, orientation, dimensions, layout and materials may differ from those stated.

#### APARTMENT TYPE C

LEVEL 7





UNIT NO.	SUITE AREA		DALOON		TOTAL AREA	
703	SQM	SQFT	SQM	SQFT	SQM	SQFT
	171.93	1850.6	6.99	75.2	178.92	1925.8

Disclaimer: Plans, details and unit orientation included are indicative only and are subject to change by the developer/seller at its sole discretion without notice and/or liability. All images, including features, finishes, furnishings, view and scale are illustrative only. Final areas, orientation, dimensions, layout and materials may differ from those stated.

# 4 BEDROOM

#### APARTMENT TYPE B

LEVEL 6



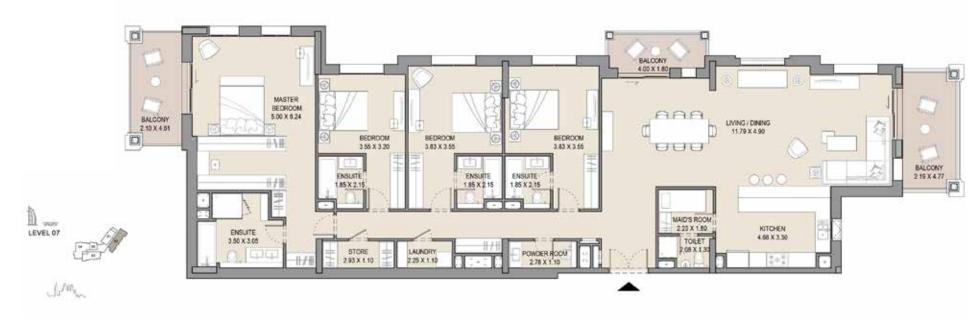




UNIT NO.	SUITE AREA		BALCONY AREA		TOTAL AREA	
603	SQM	SQFT	SQM	SQFT	SQM	SQFT
	226.36	2436.5	85.45	919.7	311.81	3356.2

#### APARTMENT TYPE B

LEVEL 7



1	NETAL AND
H.	
13	(正) (1)
14.7	- Marie Land

UNIT NO.			D/LCOOITI	TOTAL AREA		
702	SQM	SQFT	SQM	SQFT	SQM	SQFT
	226.36	2436.5	29.29	315.2	255.65	2751.7

4 BEDROOM

APARTMENT TYPE H

LEVEL 6







UNIT NO.	SUITE BALCO AREA ARE				TAL	
605	SQM	SQFT	SQM	SQFT	SQM	SQFT
	225.80	2430.5	139.88	1505.6	365.68	3936.1

Disclaimer: Plans, details and unit orientation included are indicative only and are subject to change by the developer/seller at its sole discretion without notice and/or liability. All images, including features, finishes, furnishings, view and scale are illustrative only. Final areas, orientation, dimensions, layout and materials may differ from those stated.

# 4 BEDROOM APARTMENT TYPE H LEVEL 7







SUITE AREA		BALCONY AREA		TOTAL AREA	
SQM	SQFT	SQM	SQFT	SQM	SQFT
225.78	2430.3	21.96	236.3	247.74	2666.6
	- Q.III		SQM SQFT SQM 225.78 2430.3 21.96	oun our oun our r	





